

3rd Quarter PERFORMANCE REPORT

1 January 2022 – 31 March 2022

A caring valley of excellence



QUARTER 3 (1 January 2022 – 31 March 2022) PERFORMANCE REPORT AGAINST THE PERFORMANCE INDICATORS SET IN THE APPROVED TOP-LAYER SDBIP FOR 2021/2022

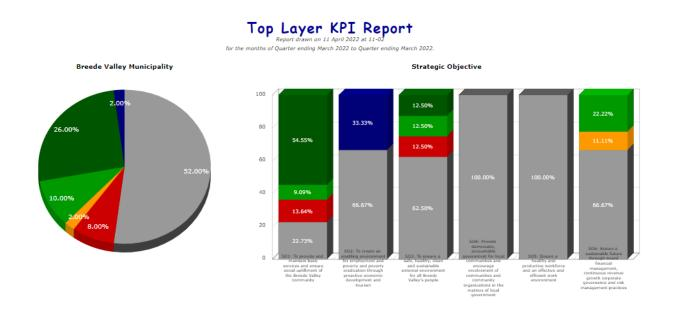
According to Section 52(d) of the MFMA, the Mayor must, within 30 days of the end of each quarter, submit a report to the Council on the implementation of the budget and the financial state of affairs of the Municipality.

Effective in-year reporting provides municipal management with an opportunity to analyse performance and address shortcomings and improve internal controls and service delivery. The purpose of this report is to assess the actual performance (as per the applicable legislative prescripts mentioned) as measured against the predetermined objectives and key performance indicators (as per the approved 21/22 SDBIP).

OVERALL ACTUAL PERFORMANCE OF INDICATORS FOR THE 3RD QUARTER - 1 JANUARY 2022 TO 31 MARCH 2022

(1) The graphs below (subsections A and B respectively), depicts the performance achieved as at 31 March 2022 (quarter 3) in relation to the 50 TL KPI's that have been formulated and approved for implementation within the 2021/2022 financial year. The performance results are therefore represented as a percentage of the total number of KPI's due within 21/22. For ease of reference, the information has been portrayed per strategic objective (A) and directorate (B). Council should note that the grey sections represent KPI's that do not have performance targets and/or actuals due within quarter 3. This essentially means that performance reporting against such KPI's is due within quarter 4.

A. Top Layer SDBIP Performance Report per Strategic Objective (2021/22 financial year)

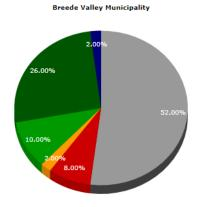


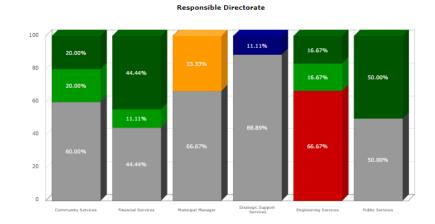
Breede Valley Municipality	pro a mai be ser a en so uplif	O1: To ovide and intain asic ovices and esure ocial ftment of the eede alley munity	env emp p pera ti pr eco	SO2: To create an nabling ironment for ployment and overty adication hrough roactive conomic elopment and ourism	SO3: To ensure a safe, healthy, clean and sustainable external environmen for all Breede Valley's people	communitie	e it e it es e it v	SO5: Ensure a healthy and production workfore and an effective and efficien work	ve ce e	SOC Assurant futurant futurant sour finant manage continurever grow corpor govern and risi manage practi	able re ugh nd cial ment, uous nue yth rate ance d k ement	[Unsp	ecified]
Not Yet Applica	ble :	26 (52.00)%)	5 (22.73%	2 (66.67	%) 5 (62.50%)	4	(100.00%)	4 (1	100.00%)	6 (66.	.67%)	-
Not Met		4 (8.009	%)	3 (13.64%	i) -	1 (12.50%)		-		-		-	-
Almost Met		1 (2.009	%)		-			-		-	1 (11.	11%)	-
Met		5 (10.00	%)	2 (9.09%) -	1 (12.50%)		-		-	2 (22.	22%)	-
Well Met	:	13 (26.00)%)	12 (54.55%	(6)	1 (12.50%)		-		-		-	-
		1 (2.000	%)	-	1 (33.33	%) -		-		-		-	-
Extremely Well	Met	1 (2.00-	_				_		_				
Extremely Well	Met otal:	50		22	3	8		4		4	ç	•	-

B. Top Layer SDBIP Performance Report per Directorate (2021/22 Financial Year):

Top Layer KPI Report

for the months of Quarter ending March 2022 to Quarter ending March 2022.

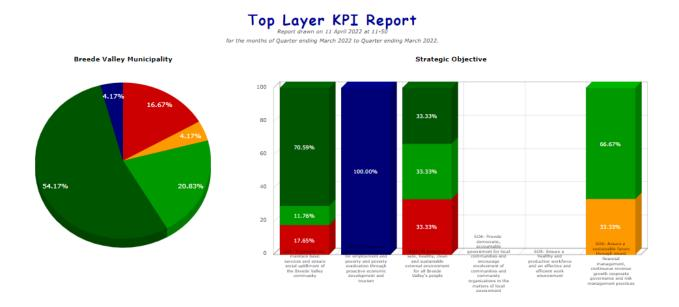




	Dd-	Responsible Directorate							
	Breede Valley Municipality	Community Services	Financial Services	Municipal Manager	Strategic Support Services	Engineering Services	Public Services	[Unspecified]	
Not Yet Applicable	26 (52.00%)	6 (60.00%)	8 (44.44%)	2 (66.67%)	8 (88.89%)	-	2 (50.00%)	-	
Not Met	4 (8.00%)	-	-	-	-	4 (66.67%)	-	-	
Almost Met	1 (2.00%)	-	-	1 (33.33%)	-	-	-	-	
Met	5 (10.00%)	2 (20.00%)	2 (11.11%)	-	-	1 (16.67%)	-	-	
Well Met	13 (26.00%)	2 (20.00%)	8 (44.44%)	-	-	1 (16.67%)	2 (50.00%)	-	
Extremely Well Met	1 (2.00%)	-	-	-	1 (11.11%)	-	-	-	
Total:	50	10	18	3	9	6	4	-	
	100%	20.00%	36.00%	6.00%	18.00%	12.00%	8.00%	-	

(2) The graphs contained in subsections C and D respectively, depicts those TL KPI's where performance targets were applicable for reporting purpose, and consequently, the performance achieved against each of these targets. It is therefore represented as a percentage of the total number of KPI's only due within quarter 3.

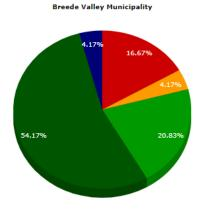
C) Top layer SDBIP Performance report per Strategic Objective (Ending Quarter 3)

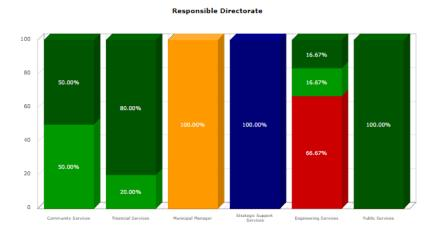


					Stra	tegic Object	tive			
Breede Valley Municipality	pr ma t se er s upli	To rovide and sintain pasic rvices and nsure ocial iftment of the reede alley	emp p p era ti precedente	SO2: To create an nabling ironment for ployment and overty and overty dication nrough oactive onomic elopment and ourism	SO3: To ensure a safe, healthy, clean and sustainable external environment for all Breede Valley's people	SO4: Provide democratic, accountable government for local communities and encourage involvement of communities and community organizations in the matters of local government	SO5: Ensure a healthy and productive workforce and an effective and efficient work environment	SO6: Assur a sustaina future throug sound financi managem continue revenu growt corpora governa and risk managem practice	e sble e gh d d sal nent, cus ue h ste nce	cified]
Not Met		4 (16.67	'%)	3 (17.65%) -	1 (33.33%)	-	-	-	-
Almost Met		1 (4.17	%)	-	-	-	-	-	1 (33.33%)	-
Met		5 (20.83	%)	2 (11.76%	-	1 (33.33%)	-	-	2 (66.67%)	-
Well Met		13 (54.1	7%)	12 (70.59%	6) -	1 (33.33%)	-	-	-	-
Extremely Wel	ll Met	1 (4.17	%)	-	1 (100.00%	-	-	-	-	-
1	Fotal:	24*		17	1	3	0	0	3	-
		100%	,	70.83%	4.17%	12.50%	0.00%	0.00%	12.50%	-

D) Top Layer SDBIP Performance Report Per directorate (Ending Quarter 3)

Top Layer KPI Report Report drawn on 11 April 2022 at 12-03 for the months of Quarter ending March 2022 to Quarter ending March 2022.





		Responsible Directorate							
	Breede Valley Municipality	Community Services	Financial Services	Municipal Manager	Strategic Support Services	Engineering Services	Public Services	[Unspecified]	
Not Met	4 (16.67%)	-	-	-	-	4 (66.67%)	-	-	
Almost Met	1 (4.17%)	-	-	1 (100.00%)	-	-	-	-	
Met	5 (20.83%)	2 (50.00%)	2 (20.00%)	-	-	1 (16.67%)	-	-	
Well Met	13 (54.17%)	2 (50.00%)	8 (80.00%)	-	-	1 (16.67%)	2 (100.00%)	-	
Extremely Well Met	1 (4.17%)	-	-	-	1 (100.00%)	-	-	-	
Total:	24*	4	10	1	1	6	2	-	
	100%	16.67%	41.67%	4.17%	4.17%	25.00%	8.33%	-	

^{*} Excludes 26 KPIs which had no targets/actuals for the period selected.

Category	Colour	Explanation
KPIs not met		0% >= Actual/Target < 75%
KPIs almost met		75% >= Actual/Target < 100%
KPIs met		Actual/Target = 100%
KPIs well met		100% > Actual/Target < 150%
KPIs extremely well met		Actual/Target >= 150%

SUMMARY OF ACTUAL PERFORMANCE PER STRATEGIC OBJECTIVE & DIRECTORATE OF INDICATORS FOR THE 3RD QUARTER ENDING 31 MARCH 2022.

The graphs above depict the unaudited Top-layer SDBIP for the 3rd quarter 1 January 2022 to 31 March 2022, which measures the municipality's overall performance per strategic objective and directorate. In addition, the attached report (2021/2022 Quarter 3 - Top Layer KPI Report) provide insights into each of the 50 TL KPI's and the performance status thereof. Specific emphasis is placed on the 24 TL KPI's that were due within quarter 3.

The performance results for quarter 3 are summarised below:

Period	Number of KPI's measured	Performance Category	Performance Result
		Number of KPI's almost met	1
Quarter 3		Number of KPI's met	5
(1 January 2022 – 30	24	Number of KPI's well met	13
March 2022)		Number of KPI's extremely well met	1
		Number of KPI's not met	4
	24		

RECOMMENDATION

With regards to the Top-layer SDBIP Report pertaining to the 3rd quarter of 2021/2022, the following is recommended to the Executive Mayor:

- a) That the 2021/2022 Quarter 3 Performance Report and associated annexures be noted: and
- b) That the 2021/2022 Quarter 3 Performance Report and associated annexures be referred to Council for notification

R. Esau	A. Steyn
Director Strategic Support Services	Executive Mayor